
ATCA Carrier for Two PCIe Modules

ATC105





KEY FEATURE

- Two PCI Express x16 slots
- · Configurable PCIe lanes as x1, x2 or x4
- PCle up/downstream to the host via front panel or rear I/O (Zone 3) with fiber or copper interface (the PCle slot may also be the upstream port)
- PCle up/downstream to an ATC103/ATC104/ATC106/ATC107/ATC108/ AMC103 or the PCl103 carrier boards via front panel or rear I/O
- Adjustable hold down brackets
- AdvancedTCA 3.0 Release 2.0 compliant
- IPMI Version 2.0 compliant
- RoHS compliant
- OS support for:
 - Linux
 - Windows
 - Solaris
 - VxWorks

The ATC105 provides two PCle x16 style right angle connectors that can accept any PCle standard size card. Any of the PCle x4 lanes can be configured as the up stream port. This allows the host (root complex) to be an external host connected to the ATC105 via front or rear. Further, the host could reside on one of the PCle slots that are on the ATC105.

This modular approach allows an AdvancedTCA chassis to utilize widely available high-end PCle modules such as PC graphics cards to capitalize on the economies of scale within the PC market.

The ATC105 can be configured as a Shelf Manager or a Node board. As a Shelf Manger, the ATC105 eliminates the shelf managers in the system which reduces the total system cost. The shelf manager implements IPMI management, FRU management, and shelf environment management for power, thermal, E-keying, etc.



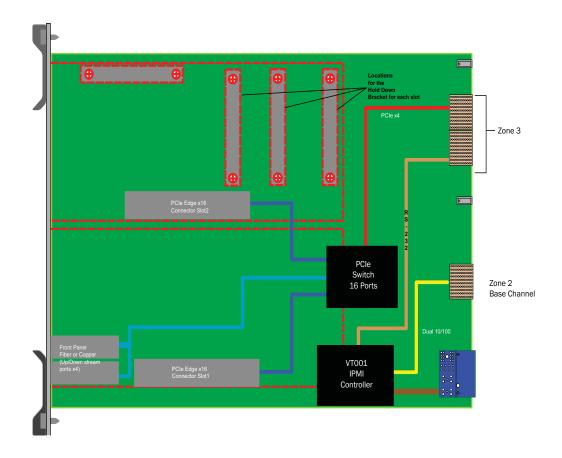
ATCA Carrier for Two PCIe Modules

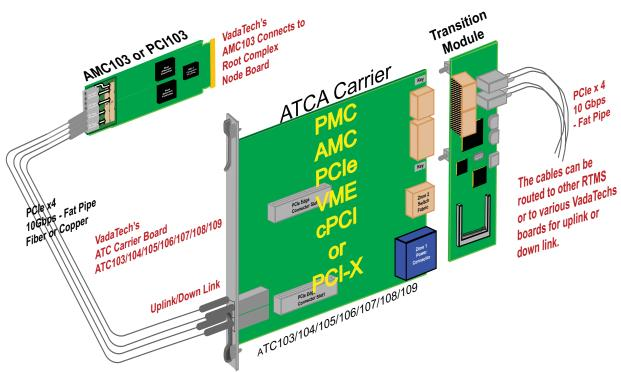
SPECIFICATIONS

Architecture		
Physical	Dimensions	Width: 12.69 in. (322.25 mm)
		Depth: 11.02 in. (280 mm)
Туре	ATCA Carrier	Two PCle cards
Standard		
Module Management	IPMI	IPMI Version 2.0
PCle	Lanes	x4 lanes to each slot in addition to x4 lanes to the front and rear
PICMG	ATCA	PICMG 3.0 R2.0
	ATCA	FICINIO 3.0 NZ.0
Configuration		
Power	ATC105	8W with no PCIe cards
		Up to 150 watts is available for the PCle cards
Environmental	Temperature	Operating Temperature: 0° to 60° C (Air flow requirement is to be greater than 200 LFM)
		Storage Temperature: -40° to +90° C
	Vibration	1G, 5-500Hz each axis
	Shock	30Gs each axis
	Relative Humidity	5 to 95 percent, noncondensing
Rear I/O	Zone Three**	PCIe x4 lanes are routed to the rear for expandability
		PCIe Lane Good LEDs
		IPMI Controller (VadaTech VT001 product) Debug port
Front Panel	Interface Connectors	Four front panel copper or fiber SFP connectors for PCle up/downstream
	LEDs	IPMI Management Control
		PCle Lane Good
	Mechanical	Hot Swap Ejector Handle
Software Support	Operating Systems	Linux, Windows, Solaris and VxWorks
Other		
MTBF	MIL Spec 217-F > 235,000 Hrs.	
Certifications	Designed to meet FCC, CE and UL certifications where applicable	
Standards	VadaTech is certified to both the ISO9001:2000 and AS9100B:2004 standards	
Compliance	RoHS and NEBS	
Warranty	Two (2) years	
•	The VadaTech logo is a registered trademark of VadaTech, Inc. Other registered trademarks are the property of their	
Trademarks and Logos	respective owners. AdvancedTCA TM and the AdvancedMC TM logo are trademarks of the PCI Industrial Computers Manufacturers Group. All rights reserved. Specification subject to change without notice.	

Email: info@vadatech.com • www.vadatech.com

FIGURE 1. ATC105 Functional Block Diagram and a typical application (the module could run standalone)





ATCA Carrier for Two PCIe Modules

ORDERING OPTIONS

ATC105 - ABO - D00 - 00J

A = Front Panel Up/Downstream

- 0 = No load
- 1 = Fiber LC/SX transceivers (850 nm)
- 2 = Fiber LC/LX transceivers (1310 nm)
- 3 = Copper
- 4 = Reserved

A1C103 - ABO - DOO - OO.

- **D = Upstream port** 0 = Front fiber
 - 1 = Rear fiber
 - 2 = Rear copper
 - 3 = PCle slot 1
 - 4 = PCle slot 2
 - 5 = Front copper

J = Conformal Coating O = None

- 1 = Humiseal 1A33 Polyurethane
- 2 = Humiseal 1B31 Acrylic

B = Management controller*

- 0 = Node board
- 1 = Shelf Manager
- *The ATC105 IPMI Controller can be configured as Shelf Manager or Node board (Contact your Sales representative for information).
- **VadaTech can design custom Rear Transition Modules (RTMs) for this product or any ATCA carrier board with a minimum order and no NRE.



vadateching THE POWER OF VISION

Document No_____ Date:. July 20 2007